MINISTERS COMPENSATION REPORT 2020

PREPARED BY PENSIONS AND BENEFITS USA



PURPOSE



2020 COMPENSATION REPORT

Pensions and Benefits USA is pleased to present this report on compensation statistics for ministers of the church's USA educational regions for the 2019 assembly year.

Along with providing general education and transparency, our hope in distributing these results is that local churches will consider the compensation packages of other pastors in their regions when working to offer equitable benefits to members of their staff.

You'll find more resources on compensation in our *Memos* series, as well as a compensation calculator under the "Resources" tab at **pbusa.org.**

We appreciate the work and support of our churches and pray that this information will serve as a stimulus to help congregations provide the best possible financial care for their servant leaders.



A Century of Serving Those Who Serve

CONTENTS

Purpose
Eastern Nazarene College Region 4
MidAmerica Nazarene University Region 6
Mount Vernon Nazarene University Region 8
Northwest Nazarene University Region 10
Olivet Nazarene University Region
Point Loma Nazarene University Region 14
Southern Nazarene University Region 16
Trevecca Nazarene University Region

ABOUT THIS REPORT

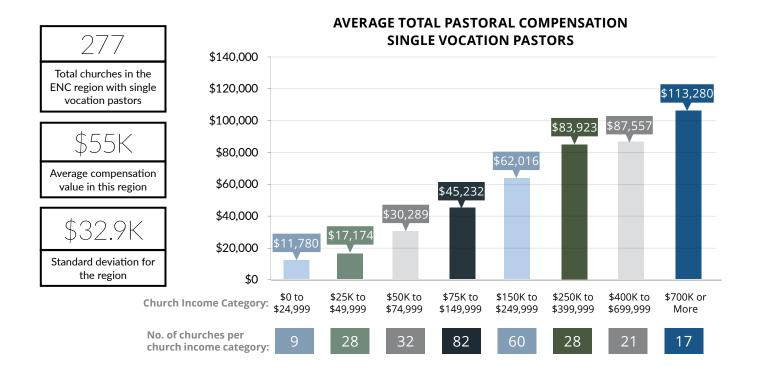
This report was compiled by Nazarene Research Services from information collected in the 2019 Annual Pastor's Report and the USA/Canada Region Supplement. It makes the following assumptions:

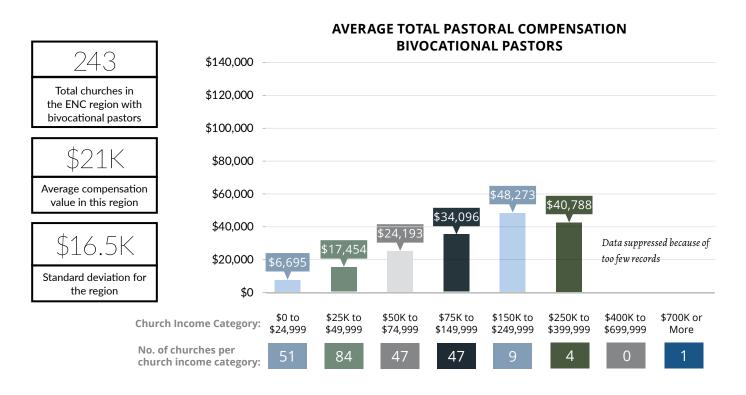
- Total Compensation = Salary and benefits (housing or parsonage fair rental, insurance, Social Security reimbursement, retirement contributions, etc.)
- All Staff Compensation = Pastor, associate, and support staff salaries and benefits.
- Standard Deviation = The amount above and below the mean that produces a range equal to 68% of the churches.

Please note that data for "Average Total Pastoral Compensation" come from the USA/Canada Region Supplement, while those of the "Average Percent of Church Income Used for All Staff" are drawn from the Annual Pastor's Report (APR). Because the information is taken from separate reports, the numbers of churches vary.

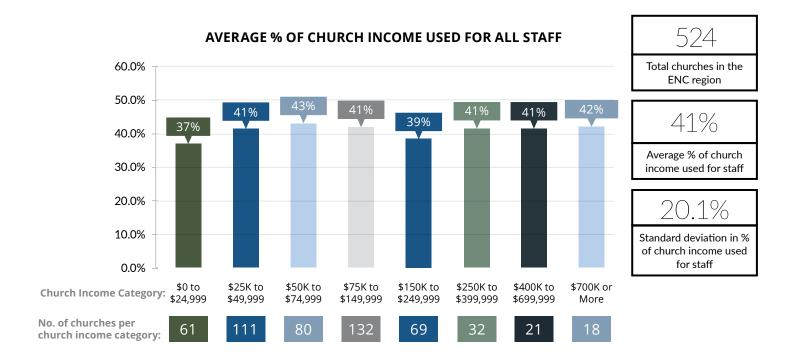
If you have questions about ministerial compensation, visit **pbusa.org**, or contact us at **pensions@nazarene.org** or **888-888-4656**.

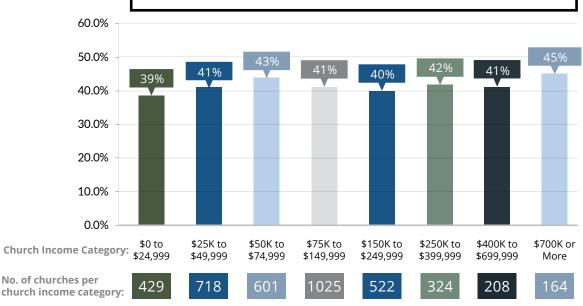
ENC PASTORAL COMPENSATION





ENC PERCENT OF INCOME





MNU PASTORAL COMPENSATION



Total churches in the MNU region with single vocation pastors

Average compensation value in this region

Standard deviation for the region

AVERAGE TOTAL PASTORAL COMPENSATION SINGLE VOCATION PASTORS



No. of churches per church income category:



BIVOCATIONAL PASTORS

28

20

11

AVERAGE TOTAL PASTORAL COMPENSATION

158

Total churches in the MNU region with bivocational pastors

\$23K

Average compensation value in this region

Standard deviation for

the region



No. of churches per church income category:

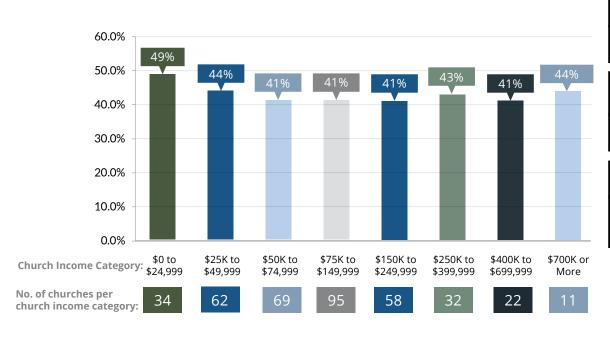
46

31

0

MNU PERCENT OF INCOME

AVERAGE % OF CHURCH INCOME USED FOR ALL STAFF



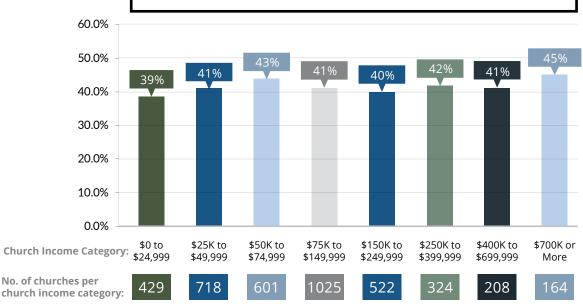
Total churches in the MNU region

43%

Average % of church income used for staff

16.2%

Standard deviation in % of church income used for staff

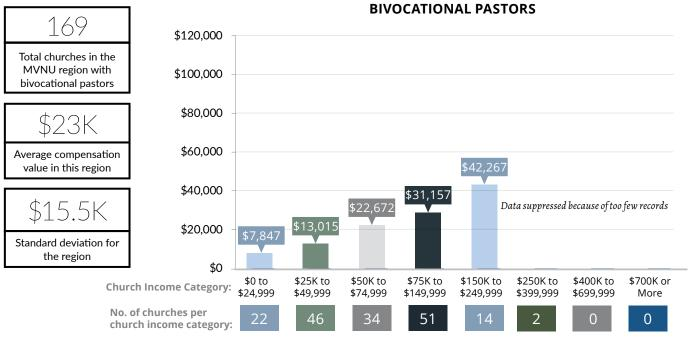


MVNU PASTORAL COMPENSATION

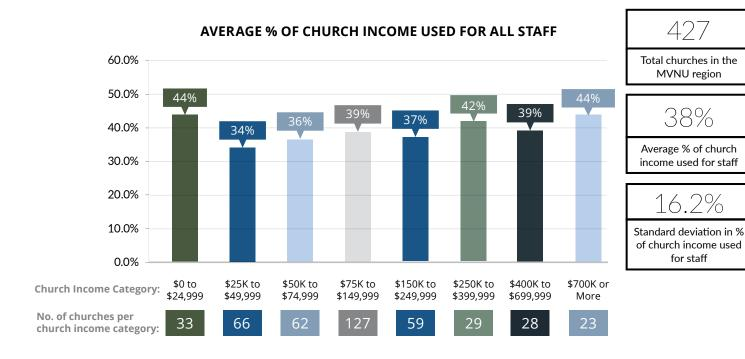
AVERAGE TOTAL PASTORAL COMPENSATION SINGLE VOCATION PASTORS



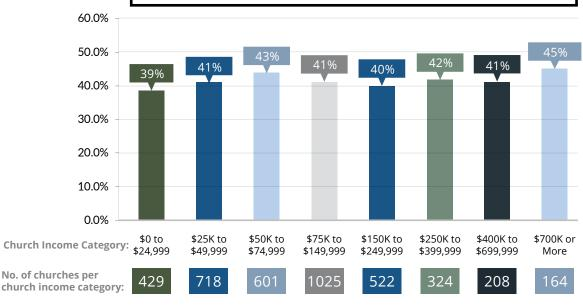
AVERAGE TOTAL PASTORAL COMPENSATION BIVOCATIONAL PASTORS



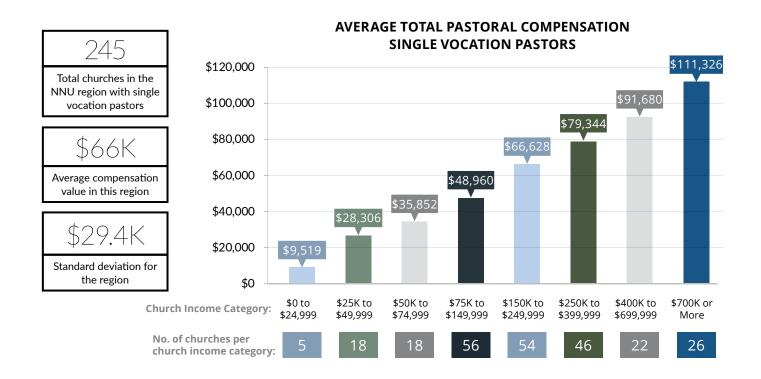
MVNU PERCENT OF INCOME

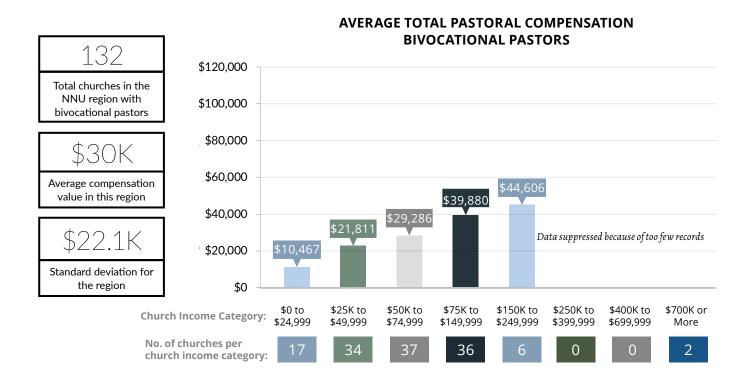




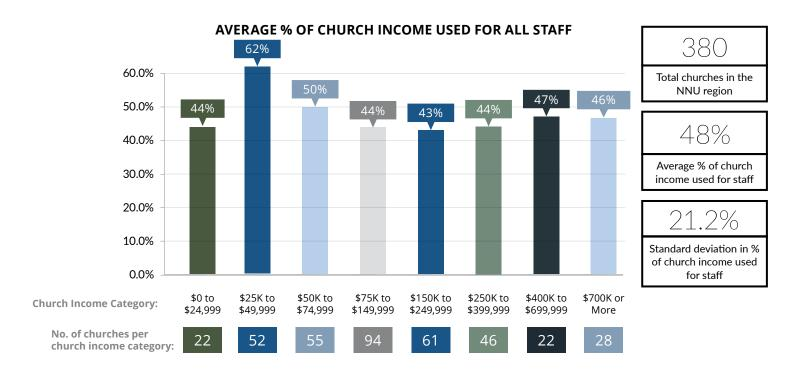



NNU PASTORAL COMPENSATION



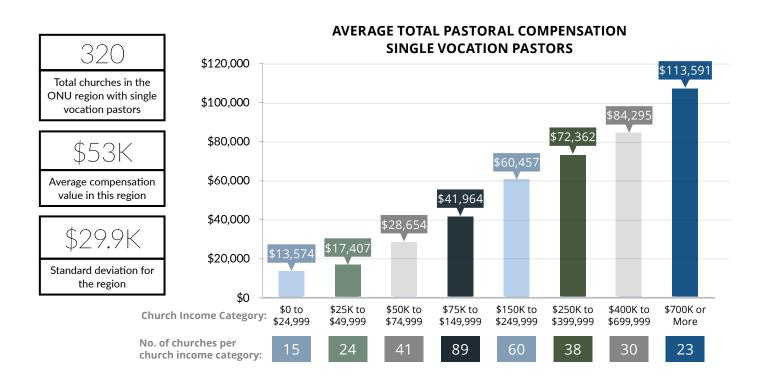


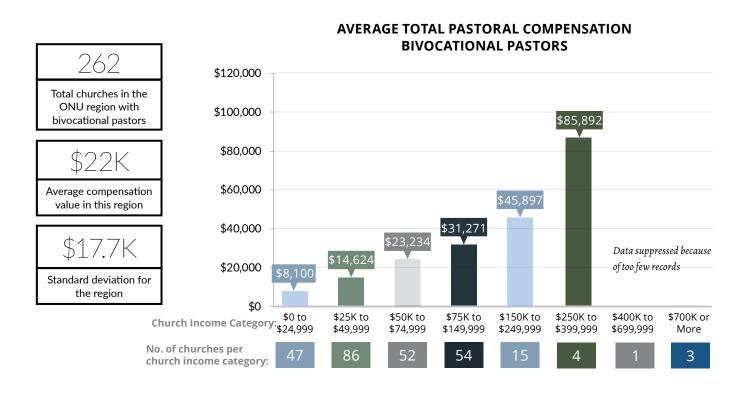
NNU PERCENT OF INCOME



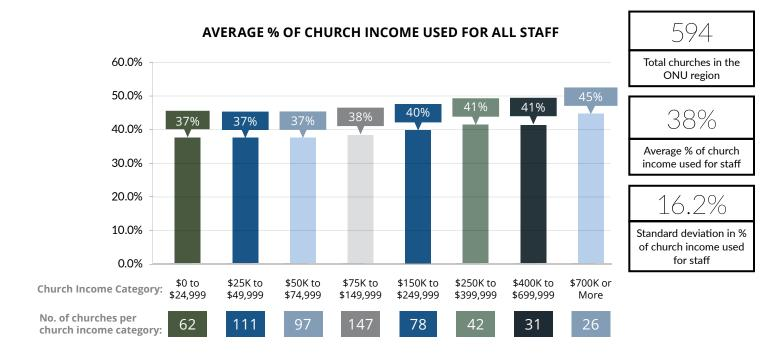


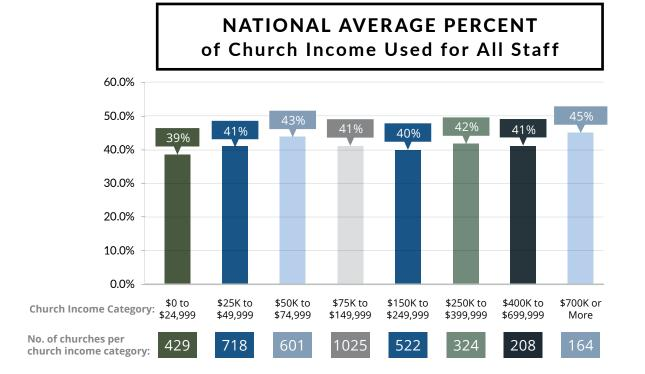
ONU PASTORAL COMPENSATION



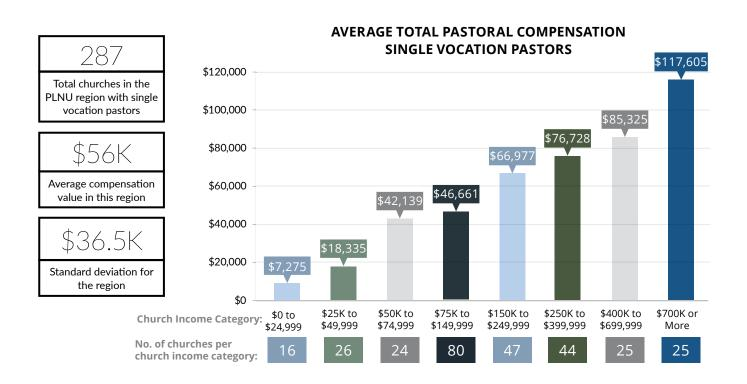


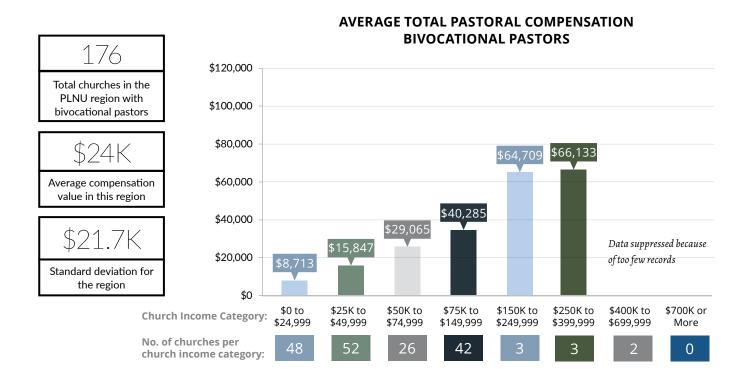
ONU PERCENT OF INCOME





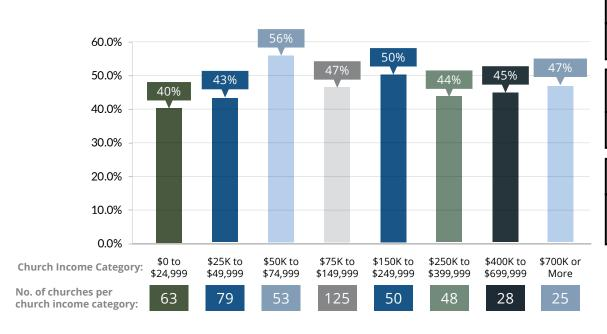
PLNU PASTORAL COMPENSATION





PLNU PERCENT OF INCOME





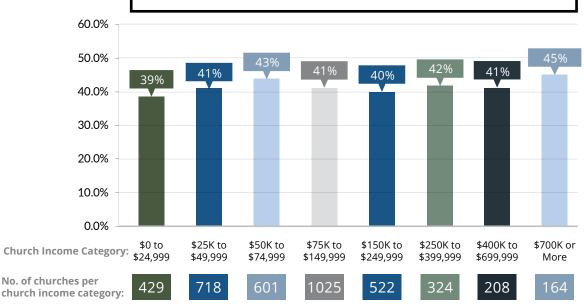
Total churches in the PLNU region

46%

Average % of church income used for staff

27.3%

Standard deviation in % of church income used for staff



SNU PASTORAL COMPENSATION

AVERAGE TOTAL PASTORAL COMPENSATION SINGLE VOCATION PASTORS

282

Total churches in the SNU region with single vocation pastors

Average compensation value in this region

Standard deviation for the region



AVERAGE TOTAL PASTORAL COMPENSATION BIVOCATIONAL PASTORS

224

Total churches in the SNU region with bivocational pastors

Average compensation value in this region

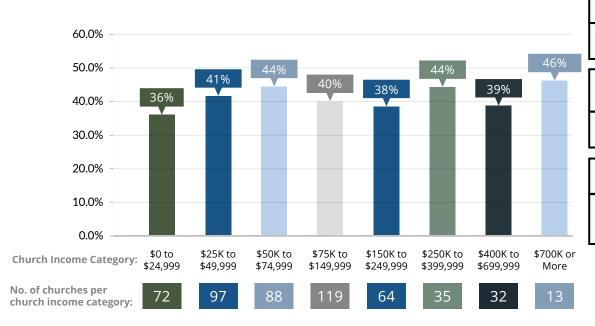
Standard deviation for the region



No. of churches per church income category:

SNU PERCENT OF INCOME

AVERAGE % OF CHURCH INCOME USED FOR ALL STAFF




520
Total churches in the SNU region

40%

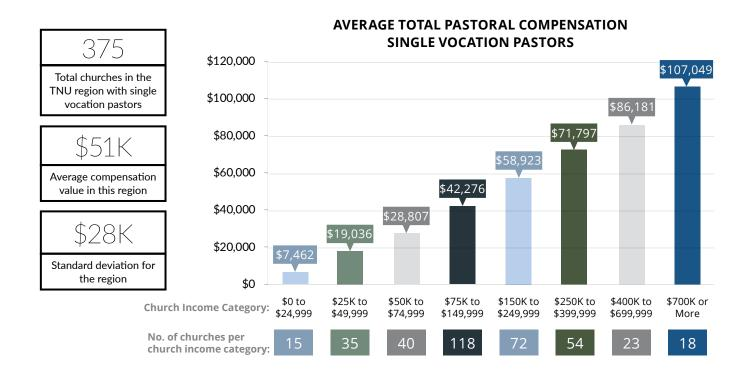
Average % of church income used for staff

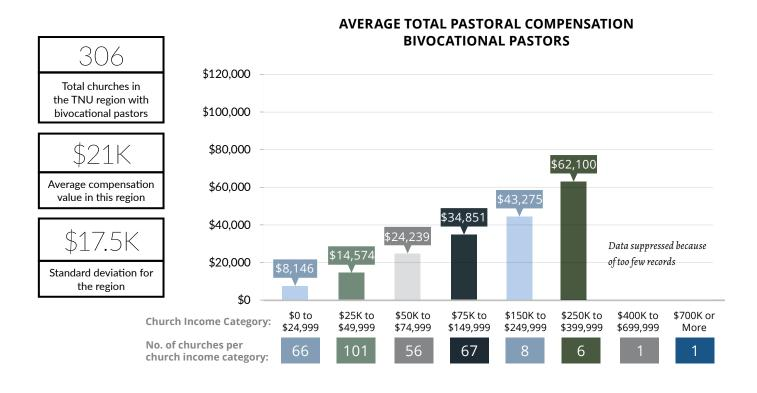
19.8%

Standard deviation in % of church income used for staff

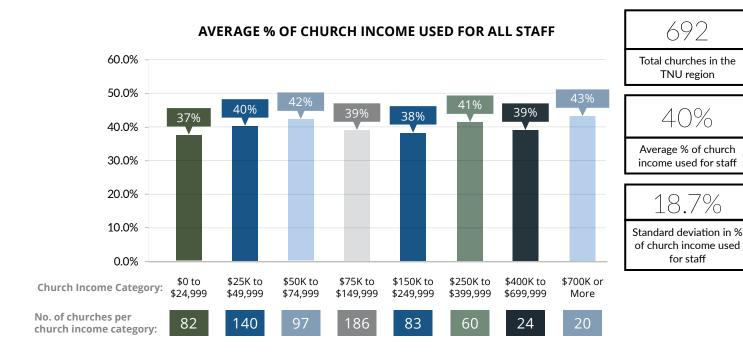


TNU PASTORAL COMPENSATION

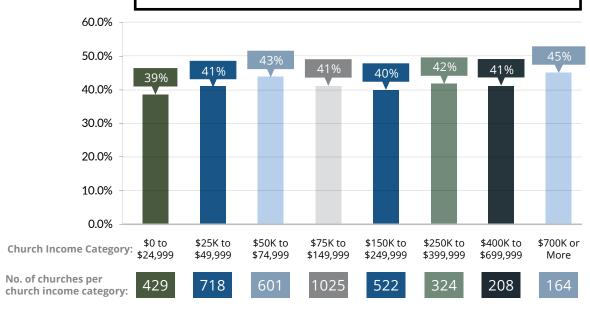




TNU PERCENT OF INCOME









In reality, most people, regardless of income, can afford to invest; and even small amounts can make a difference in your future. For instance, investing just \$10 a week over 30 years could result in a fund of \$50,852.72*. That's what you'd have for the cost of a few specialty coffees a week, depending on how fancy you take yours.

Nazarene ministers and church employees are eligible to invest through the 403(b) Retirement Savings Plan. There are no minimum contributions, which means you may invest as little as you'd like. And since contributions are made by

Investments—a proven leader in the financial industry with outstanding resources to assist you along the way.

Contributions are pre-tax and earnings are tax-deferred. Most importantly for ministers, withdrawals in retirement may be received as taxfree housing allowance, within IRS limits.

It's never too late, and no amount is too small to invest. Learn more by contacting us at pensions@nazarene.org or 888-888-4656. We'll be happy to help you get started on the road to a better retirement.

*Assumes a 7% average annual return, which is lower than the historical average of the S&P 500 stock index.

Note: investing involves risk, including the risk of loss.



Pensions and Benefits USA Church of the Nazarene

A Century of Serving Those Who Serve